SERENITY

The complete Shower Drain System

SERENIŏY™

Can't decide on a finish? Try two! Serenity offers custom split finish options that complement your unique shower space. Choose the finish for your trim body first, then accentuate it by using any combination of the finishes below as your insert:

CHROME PLATED	BRUSHED NICKEL	MATTE BLACK	WHITE	POLISHED NICKEL	VENETIAN BRONZE	LUXE BRONZE	BRUSHED GOLD
(11)	(22)	(33)	(44)	(55)	(66)	(77)	(88)

Some examples include:



CUSTOM SPLIT FINISH Configurator: Step 1

SERENIŏY™

Choose Trim Style:

PreformedIledImage: State Top BCS.100.XXImage: State Top BCS.150.XXImage: State Top BCS.102.XXImage: State Top BCS.152.XXImage: State Top BCS.100.XXImage: State Top BCS.152.XXImage: State Top BCS.152.XXImage: State Top BCS.152.XX

Trim Part # Configurator



CUSTOM SPLIT FINISH Configurator: Step 2


SERENIŏY™



Choose Trim **Body Finish**:

Chrome	Brushed Nickel 22	Matte Black	White	Polished Nickel	Venetian Bronze	Luxe Bronze	Brushed Gold
11		<mark>33</mark>	44	<mark>55</mark>	<mark>66</mark>	77	<mark>88</mark>







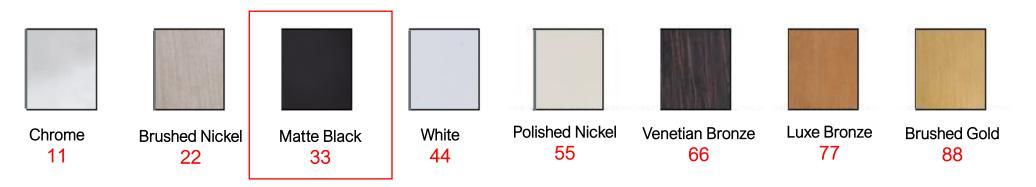
CUSTOM SPLIT FINISH Configurator: Step 3

SERENIŏY™

3


.

Choose Trim Insert Finish:



Trim* Part # Configurator










Voila! Your very own custom finished, Serenity drain.



Trim* Part # Configurator





Hair Catcher (Included)